

Tijuana Industrial Market

Movement in Land and Construction

The focus remains on construction and buying land in the city. Construction is growing in Rosarito and Valle Redondo, as the price for land soars. To the east, new players are building. To the south, IAMSA explores new horizons with its first park in Rosarito. Supply will likely continue growing, although demand keeps ensuring that vacancy does not grow too much. Out of the 931,143 square feet leased during this quarter, 44% were constructions or build-to-suit projects, while 56% were Class A and B vacancies.

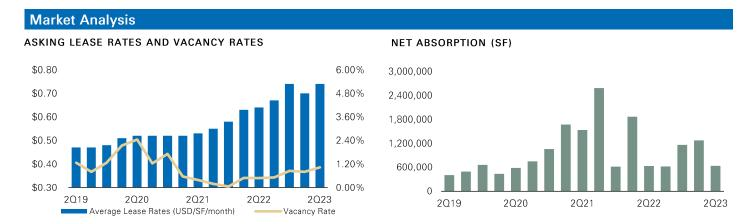
Despite such a low availability and pre-leasing, we still observe high vacancy among the subletting supply. Sources such as DATOZ show the subletting supply has been 0.2% so far this year.

Good news is that inventory is expected to continue growing. Considering the projects in store at Tijuana, Rosarito, and Tecate, we could reach 100 million square feet before 2025. It is possible that this growth will lead to the creation of new submarkets in the east and south of the city: Valle Redondo and Santa Fe.

Current Conditions

- Asking prices are continuously inching closer to \$0.80 USD per square feet.
- The vacancy rate remains at a low point, right below 1%.
- The developers continue growing in the East and South areas of the city. This could represent the emergence of new submarkets in later reports.

Market Summary							
	Current Quarter	Prior Quarter	Year Ago Period	12-month Forecast			
Total Inventory (SF)	79.6M	78.7M	74.3M	1			
Vacancy Rate	0.7%	0.8%	0.5%	→			
Quarter Net Absorption (SF)	931,143	1,273,541	632,228	1			
Avg. Asking Rent (USD/SF/Year)	\$0.74	\$0.72	\$0.64	→			
Under Construction (SF)	2,612,366	2,896,450	3,184,185	1			





1

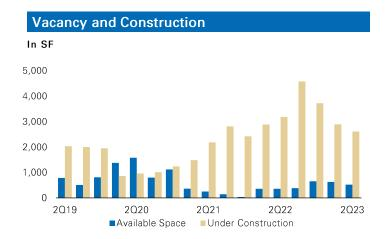
RESEARCH 2Q 2023

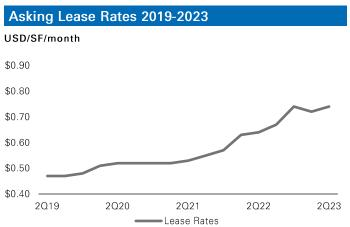
Available vs Sublease

Vacancy will not exceed 1% for the remainder of 2023. Nonetheless, we could be close to seeing a new indicator on the horizon. So far this year, we have detected more supply of spaces for subletting. There have been fluctuations, considering that the terms for this type of leasing tend to be considerably shorter than for a traditional contract. Yet, we could see a supply of over 50,000 meters for subletting in the next quarter.

Prices wil Continue to Increase

With the emergence of new investors and the speed of leases enabled by pre-leasing, prices continue raising in various submarkets. Libramiento and Central, which used to be "less coveted" areas, now have lease prices above what can be observed in El Florido. Some contracts are closing with prices above those for spaces in Otay. This suggests that there will be increases in the other submarkets as well, as they usually stay at the top of such trends.





Playas - Oeste	0.8	0	0	0.00%	0	0	0	\$0.00	\$0.00
Otay – Alamar	23.4	0	0	0.00%	0	0	0	\$0.00	\$0.00
Libramiento	17.1	1,081,370	157,713	0.92%	635,259	635,259	1,391,240	\$0.74	\$0.73
Florido – Blvd. 2000	23.9	887,120	281,799	1.18%	84,384	0	248,785	\$0.70	\$0.75
Central – Lago	14.3	52,644	0	0.00%	87,411	87.411	294,079	\$0.00	\$0.90
	Inventory (Million SF)	Under Construction (SF)	Vacancy (SF)	Vacancy Rate	Gross Absorption (SF)	Net Absorption (SF)	YTD Net Absorption (SF)		Construction

NEWMARK TIJUANA INDUSTRIAL MARKET 2

RESEARCH 2Q 2023

Important Transactions							
Building	Industrial Park	Submarket	Type	Square Feet			
Diamond Electronics	Pacifico	Libramiento	Sale	137,200			
Prisma X	Pacifico	Libramiento	BTS	87,500			
Intermerk F2A	Florido	Florido – Blvd 2000	Lease	84,400			
Vinventions	Real de Rosarito	Rosarito	Lease	77,500			

Under Construction	n			
Building	Developer	Submarket	Type	Square Feet
Scantibodies	FINSA	Florido – Blvd 2000	BTS	446,200
Prisma IV	ATISA	Libramiento	Spec	432,300
FINSA Rosarito	FINSA	Rosarito	Spec	366,083
MegaRegion 4	VESTA	Libramiento	Spec	222,974
Hubs NW1	MEOR	Florido – Blvd 2000	Spec	210,972
N5	RMSG	Libramiento	Spec	150,047
Topacio	ATISA	Libramiento	Spec	140,968
GF5 Santa Fe	Privado	Libramiento	Spec	127,719
Pamprica	Privado	Tecate	Spec	95,300
Mercurio II	ATISA	Libramiento	Spec	94,898
Zircon	ATISA	Libramiento	Spec	77,500
Meseta IV	TYG	Florido – Blvd 2000	Spec	77,101
Realito II	TYG	Florido – Blvd 2000	Spec	75,347
Real de Rosarito 2	Privado	Rosarito	Spec	67,692
Grenache	Cadena	Rosarito	Spec	62,157
Misiones 3	TYG	Florido – Blvd 2000	Spec	52,644
MegaRegion 2B	VESTA	Libramiento	Spec	50,652

5.8	157,457	0	0.00%	130,973	130,973	130,973	\$0.00	\$0.74
3.4	433,775	0	0.00%	77,500	77,500	145,192	\$0.00	\$0.71
79.6	1,970,482	439,512	0.66%	807,054	722,670	1,934,104	\$0.72	\$0.74
Inventory (Million SF)	Under Construction (SF)	Vacancy (SF)	Vacancy Rate	Gross Absorption (SF)	Net Absorption (SF)	YTD Net Absorption (SF) (Asking Lease Rate USD/SF/month)	Under Construction Asking Rate USD/SF/month)
	(Million SF)	(Million SF) Construction (SF)	Vacancy (Million SF)	Tourist Construction (SF) Vacancy (SF) Vacancy (SF) Rate Tourist Touri	Touristic Construction (SF) Construction (SF) Vacancy (SF) Vacancy Rate Absorption (SF)	Touristion Construction (SF) Vacancy Rate Absorption Absorption (SF)	Touristion Construction (SF) Vacancy (SF) Rate Absorption Absorption (SF) Absorption (SF) (SF)	Touristics Construction (SF) Vacancy (SF) Rate Absorption (SF) Absorption (SF) Absorption (SF) (USD/SF/month) Touristics Touristic

RESEARCH 2Q 2023

For further information:

Tijuana

Diego Rivera 2311, Suite 501 Zona Urbana Rio Tijuana, Tijuana, BC, México 22010 t 664-375-1446

Genaro Lopez

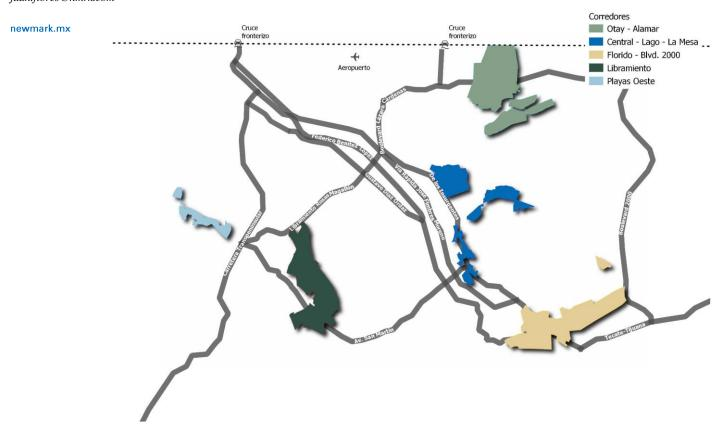
Market Analyst genaro.lopez@nmrk.com

Ciudad de Mexico

Corporativo Espacio Santa Fe Carr. Mexico-Toluca 5420-PH1 Santa Fe, CDMX 05230

Juan Flores

Market Research Director Latam juan.flores@nmrk.com



Newmark has implemented a proprietary database and our tracking methodology has been revised. With this expansion and refinement in our data, there may be adjustments in historical statistics including availability, asking rents, absorption and effective rents. Newmark Research Reports are available at https://nmrk.lat/reportes-de-mercado/

All information contained in this publication is derived from sources that are deemed to be reliable. However, Newmark has not verified any such information, and the same constitutes the statements and All information contained in this publication is derived from sources that are deemed to be reliable. However, Newmark has not vertified any such information, and the same constitutes three representations only of the source thereof not of Newmark. Any recipient of this publication should independently verify such information and all other information that may be material to any decision the recipient may make in response to this publication and should consult with professionals of the recipient's choice with regard to all aspects of that decision, including its legal, financial and tax aspects and implications. Any recipient of this publication may not, without the prior written approval of Newmark, distribute, disseminate, publish, transmit, copy, broadcast, upload, download or in any other way reproduce this publication or any of the information it contains. This document is intended for informational purposes only, and none of the content is intended to advise or otherwise recommend a specific strategy. It is not to be relied upon in any way to predict market movement, investment in securities, transactions, investment strategies or any other matter.

