
Rio de Janeiro Industrial/Logistics Market Report



Market Information



- In the first quarter of the year, the Brazilian economy grew 0.8% compared to the previous quarter, above expectations and causing a review in projected GDP growth for the year from 1.9% to 2.3%.
- The supply side experienced strong growth in agriculture and cattle (11.3%), and 1.4% increase in services. Manufacturing Industry dropped 0.1%. According to the National Federation of Industries (CNI), manufacturing industry overall declined in May in terms of revenue, hours worked, installed capacity utilization, wage mass, and average income of manufacturing industry workers. Employment, however, remained stable between April and May.
- Inflation, measured by the IPCA (broad consumer price index), dropped from 4.5% in February to 3.9% in May. However, the decline was smaller than projected, due to the more intense increase in food prices. Inflation in 2005 is now expected to be 4%.
- The interest rate, currently at 10.50% annually, is not expected to drop due to pessimism regarding government actions, which have led to a worsening perception of adherence to the fiscal and cost saving policies. The US Dollar, which rose above R\$ 5,70 due to strong instability in early July, should close at R\$ 5,20 by year end.

Transactions

As in the first quarter, the largest share of transactions with known tenants were in trade, especially e-commerce, and logistics and transportation services.

Market Indicators

- quarter, and net absorption was 47 thousand m².
- Demand indicators show improvement compared to 2023 and 1Q24; is the best quarterly result so far this year. Year-to-date net absorption is 83 thousand m², almost as much as in the entire last year
- The vacancy rate went down again, from 14.4% to 12.7%,
- Asking rents are stable, at R\$ 20,80/m² per month.

Outlook

- The segment of industrial and logistics condominiums in Rio de Janeiro remains challenging, with significant supply and sluggish demand.
- First half of the year results suggest that the vacancy rate could drop more significantly this yar as construction has slowed down.
- However, we must consider that there remains significant political and economic _ impact the corporate real estate industry.

Leases of high-end industrial and logistics spaces in Rio de Janeiro picked up this

scenario, and may affect company growth and investment plans, which in turn would

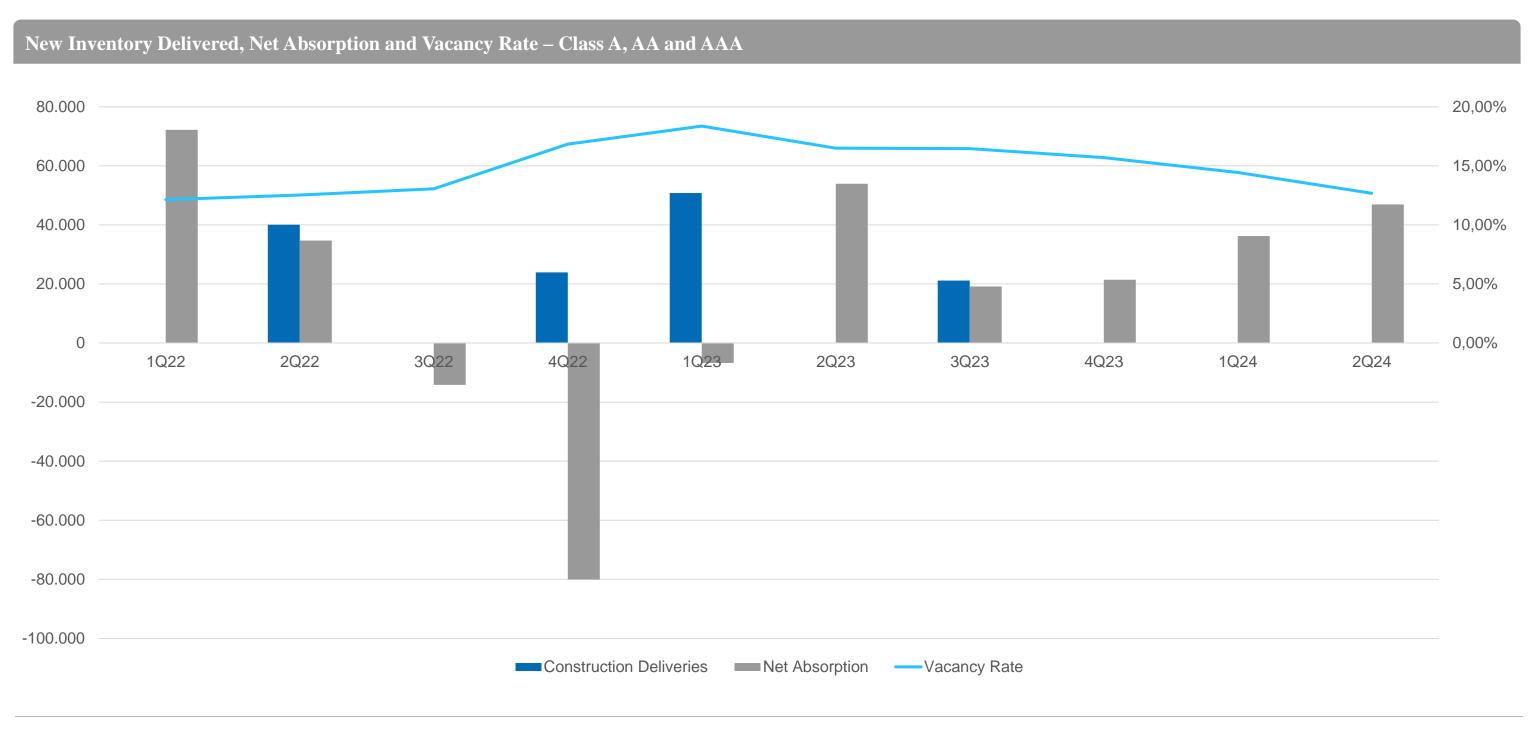
2T24

Indicadores de Mercado



The absence of new inventory has been positive for the drop in vacancy

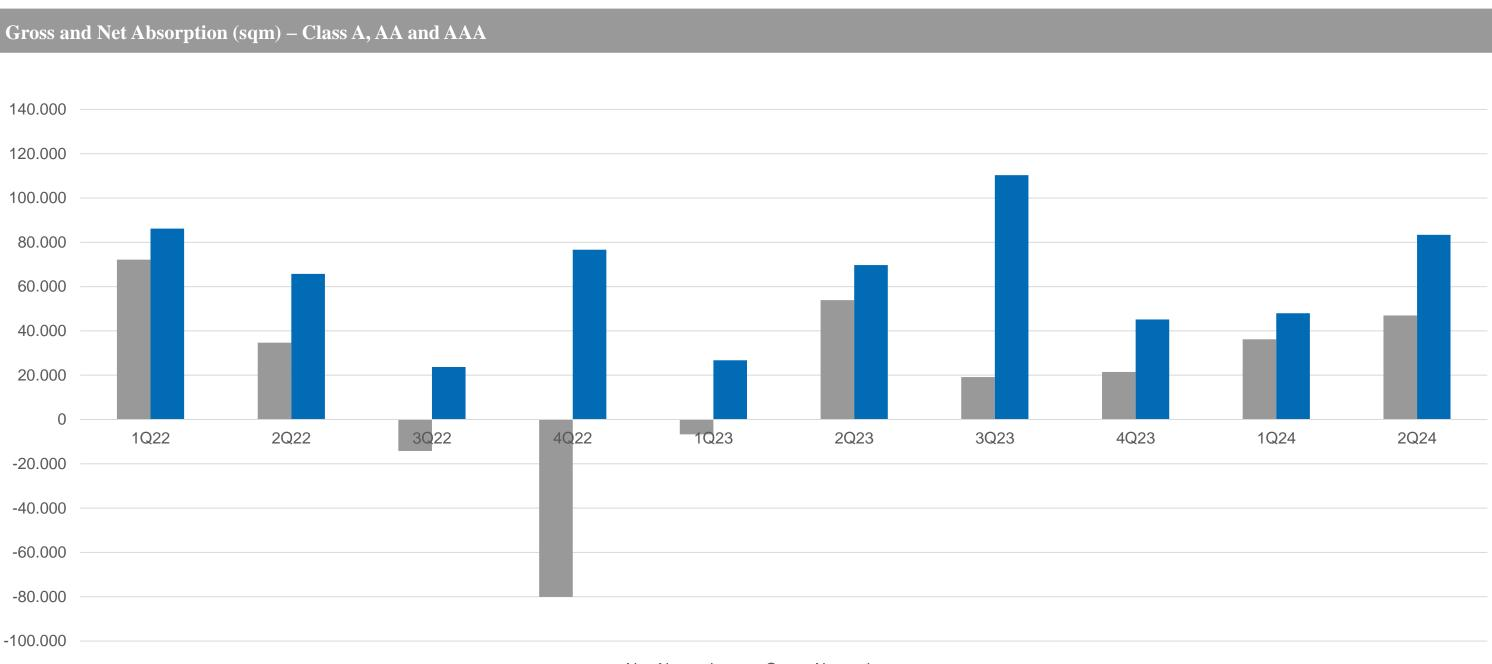
Industrial and logistics market in the State of Rio de Janeiro showed a recovery in demand this quarter, leading to a drop in vacant spaces



Source: Newmark Brasil - Market Research

Leasing activity recovered in the last 9 months

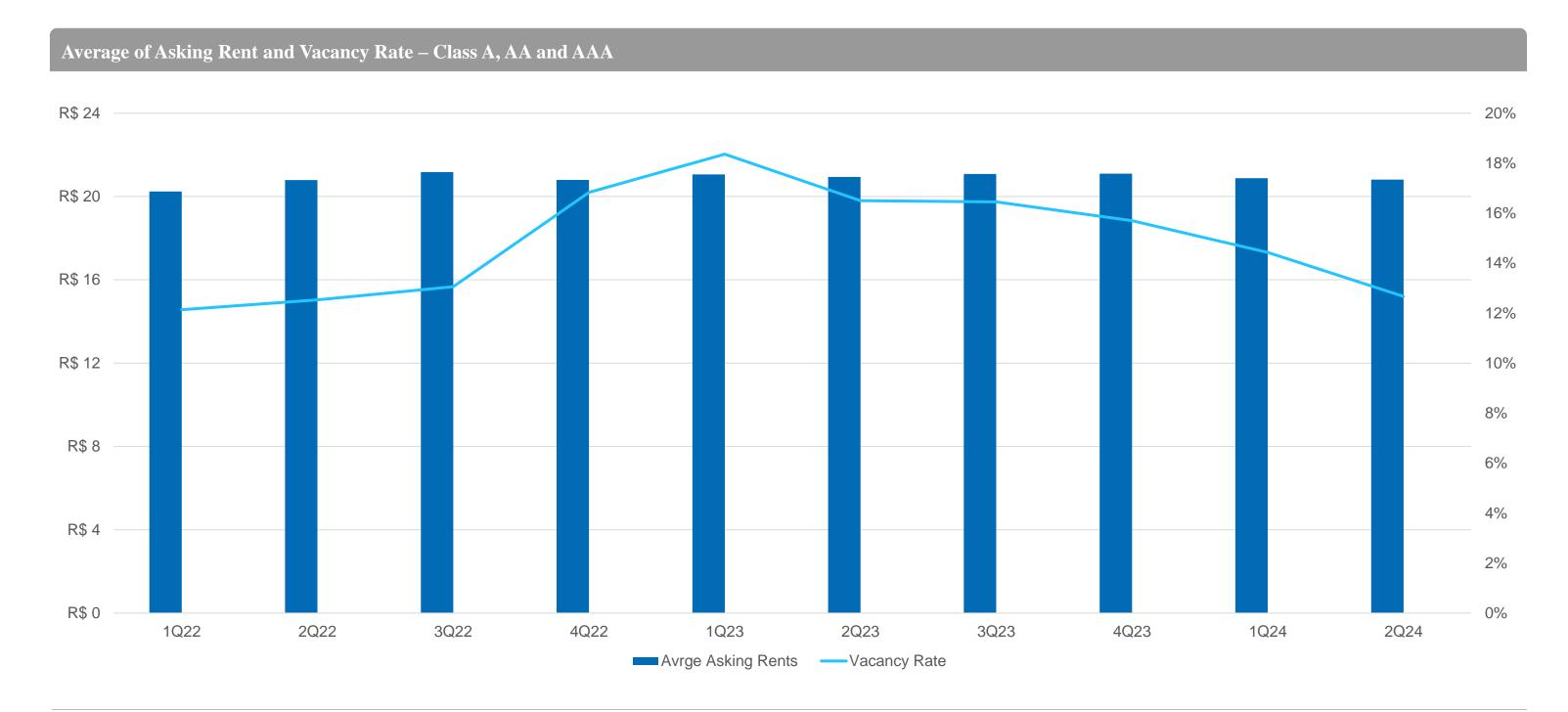
Depois de uma queda significativa na absorção líquida no 3º trimestre de 2023, houve retomada na atividade levando a um aumento gradativo no volume de espaços ocupados



Net Absorption

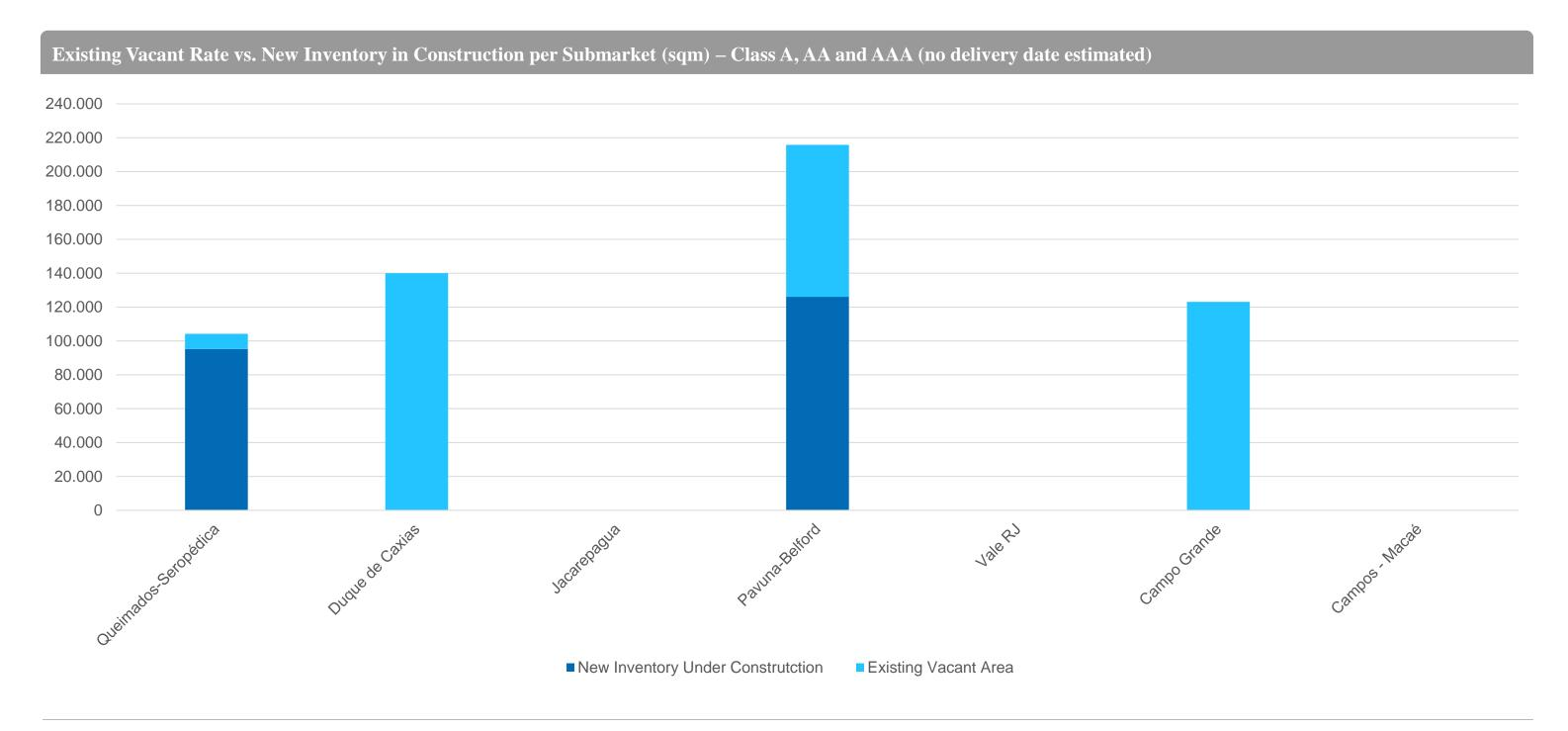
Stable asking rents

The pause in the delivery of new developments combined with the resumption of activity has led to consecutive drops in the vacancy rate, without affecting, for now, the asking rental rates



New inventory forecasted could increase vacant supply

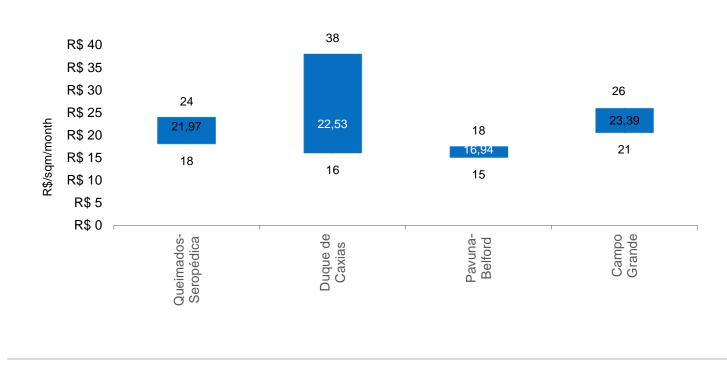
Although the new inventory forecasted does not yet have a precise date for delivery, the volume under construction could increase the existing vacant area in the State, especially in the Pavuna-Belford Roxo regions

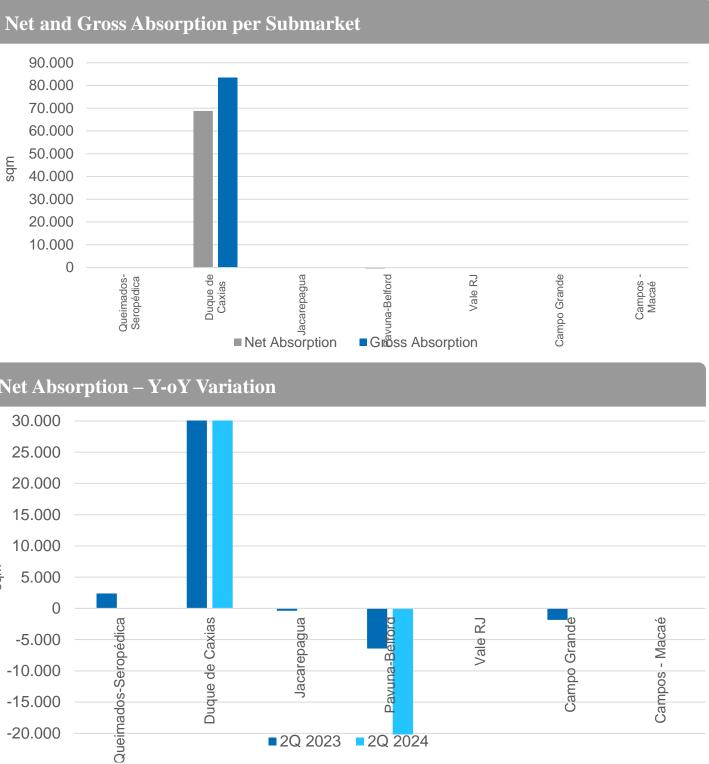


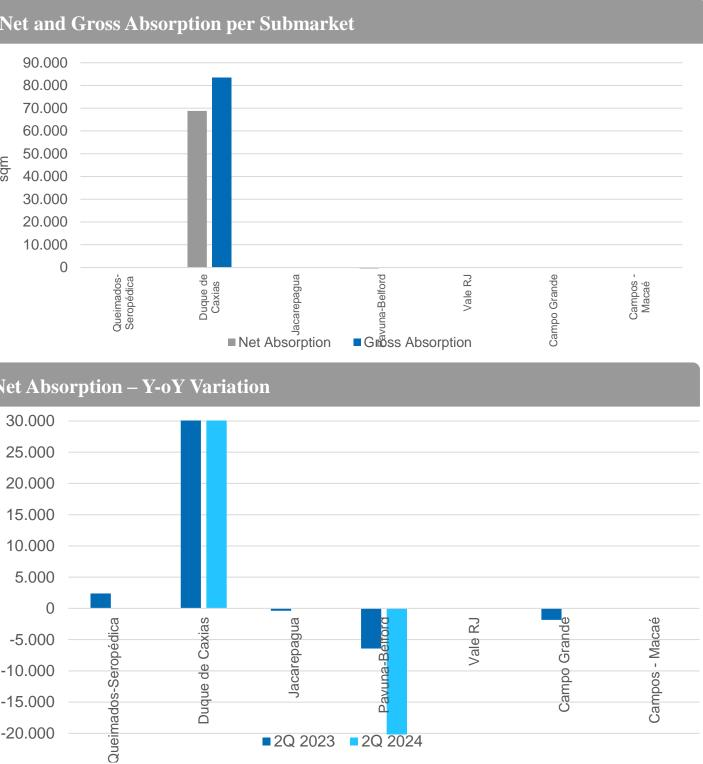
Submarket Analysis

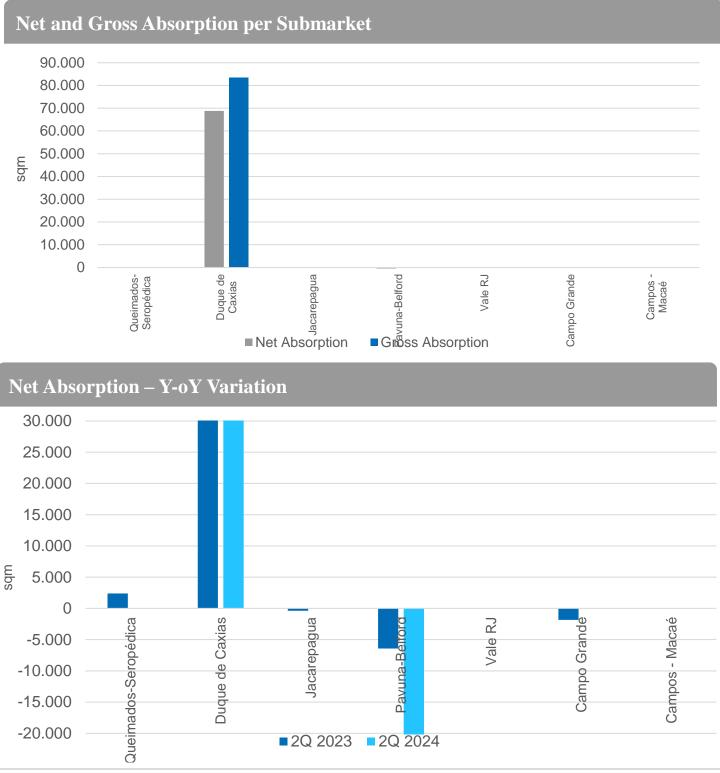
Inventory vs. Vacancy Rate 1.600 32% 1.400 28% 1.200 24% 20% 1.000 Vacancy Rate: 12,7%16% 800 600 12% 400 8% 200 4% 0% 0 Vale RJ Queimados-Seropédica Duque de Caxias Pavuna-Belford Campo Grande Campos - Macaé Jacarepagua Inventory Class A, AA e AAA (thous. sqm)

Minimum, Average and Maximum Asking Rent (USD/sqm/month)









Source: Newmark Brasil - Market Research



For more information, please reach out your business contact at Newmark Brasil.



For more market research information:

Mariana Hanania Head of Market Research Brazil mariana.hanania@nmrkbrasil.com.br

NEWMARK BRASIL

Av. Dr. Cardoso de Melo, 1460, Cj. 71 Cep. 04548-005 São Paulo, SP, Brasil t 5511-2737-3130

nmrkbrasil.com.br

Newmark has access to custom databases that meet our classification and scope parameters using our own methodology, which includes the periodic re-classification of some properties. Our data is constantly refined, and therefore there may be adjustment in historical statistics including availability, asking rents, absorption, and actual rents. Newmark research reports are available at nmrk.com/research All of the information contained herein comes from reliable sources. However, Newmark has to checked all of the information; they constitute statements and representations of the source, and not Newmark. Recipients of this publication shall independently check this information and any other information that may prove relevant for any decision that may be made in regards to this publication, and must check professionals of its own choice or all aspects of the decision, including those of a legal, financial, or fiscal nature. No recipient of this publication may distribute, disclose, publish, transmit, copy, upload, download or otherwise reproduce the contents herein without the prior written consent of Newmark. This document is for information purposes only and shall not be construed as advice or recommendation of a specific strategy. It shall not be used to predict market movements, for investments in securities, transactions, investment strategies, or for any other purpose.

